The Power of Partnerships





Rex Ferguson-Baird @rexfb Principal Brooklands Elementary



Dean Shareski @shareski Community Engagement Discovery Education











Rob Warren @rwarren42 · Apr 28

Sharing the impact of the @DiscoveryEd #DEIgnite Events with @shareski
@RexFB... on fire!! #DEPD









...



Rob Warren @rwarren42 · Apr 28

Sharing the impact of the @DiscoveryEd #DEIgnite Events with







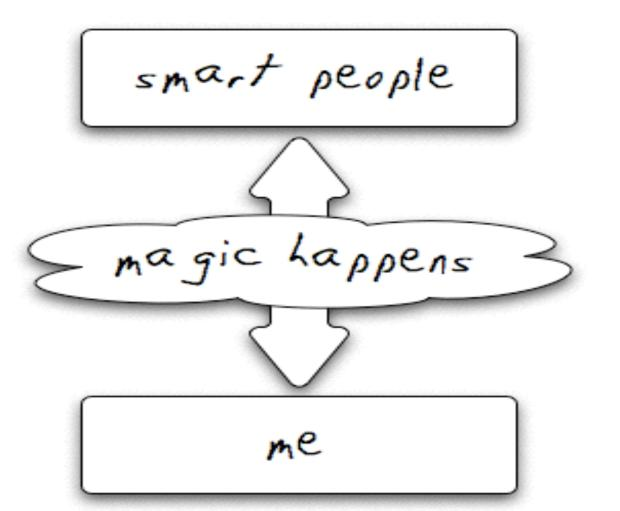








What the heck is a Community Manager?



What is Your Vision for Community?



Communities





Communities



Networks



2.



Partnerships





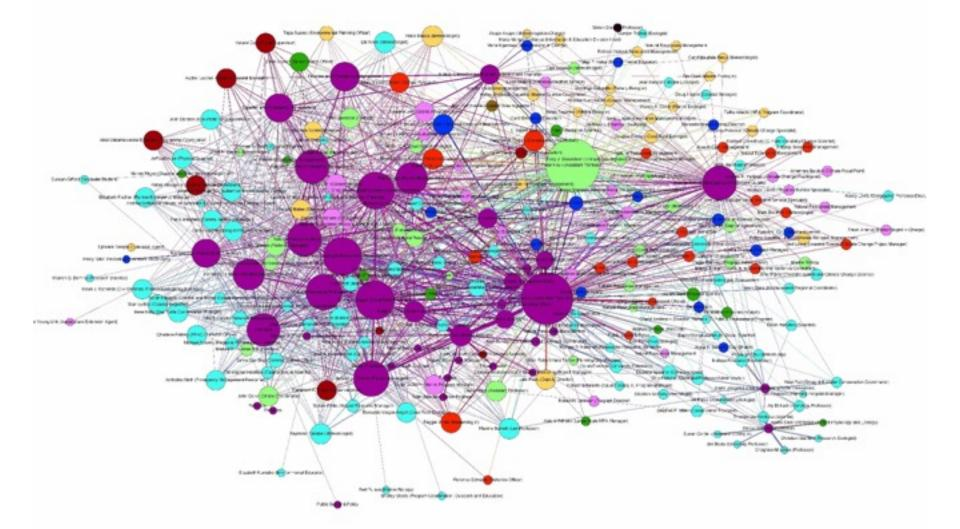


Communities ---

Networks



2.



The Discovery Education Community is a community of practice focused on connecting educators to their most valuable resource, each other.





If you want to know the difference between



Communities and Networks



If you want to know the difference between



Communities and Networks



ask your Facebook friends to help you paint a house. Henry Mitzberg

Why Partnerships?



Irougeux @Irougeux - Apr 28

Partnerships make great things happen. Thanks @RexFB for sharing today in NC with @DiscoveryEd #depd













CENSUS DATA

Highest Certificate, Diploma or Degree (15 years and over) ¹	Number	% of Total	Number	% of Total
No certificate, diploma or degree	735	40.2%	119,020	23.1%
Certificate, diploma or degree	1,100	60.1%	395,670	76.9%
High school certificate or equivalent	565	30.9%	145,305	28.2%
Apprenticeship or trades certificate or diploma	205	11.2%	47,285	9.2%
College, CEGEP or other non-university certificate or diploma	195	10.7%	81,185	15.8%
University certificate, diploma or degree	155	8.5%	121,895	23.7%
University certificate or diploma below bachelor level	50	2.7%	22,030	4.3%
University certificate or degree	110	6.0%	99,875	19.4%
Bachelor's degree	80	4.4%	65,700	12.8%
University certificate or diploma above bachelor level	10	0.5%	11,705	2.3%
Degree in medicine, dentistry, veterinary medicine or				
optometry	0	0.0%	3,100	0.6%
Master's degree	0	0.0%	15,035	2.9%
Earned doctorate	0	0.0%	4,330	0.8%
TOTAL	1,830		514,685	

¹ For a further breakdown (by age ranges) see the "Selected Topics" page (link below) http://winnipeg.ca/census/2006/Selected%20Topics

ED



Canadian baseline scores in the Canadian baseline 11th to 69th Percentile scores in TOP 10th Percentile

Very Ready Results

Canadian baseline

scores in BOTTOM 10th percentile

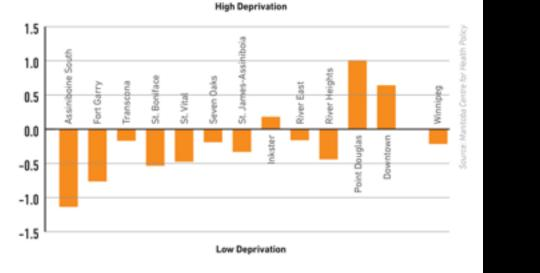
Very Ready Results (%)	Your School 2014/15	Manitoba 2012/13
Physical Health & Well-being	7%	34%
Social Competence	7%	35%
Emotional Maturity	4%	29%
Language & Cognitive Skills	44%	31%
Communication Skills & General Knowledge	15%	36%
	bove, more than 30 per cent of cl ody reflects a strength in that are	
Very ready in 1 or more domains	44%	65%
Very ready in 2 or more domains	15%	46%

Not Ready Results

Not Ready Results (%)	2014/15	2012/13			
Physical Health & Well-being	41%	13%			
Social Competence	33%	12%			
Emotional Maturity	41%	11%			
Language & Cognitive Skills	19%	11%			
Communication Skills & General Knowledge	30%	12%			
	cove, more than 10 per cent of cleady reflects a need in that area	hildren			
Not ready in 1 or more domains	67%	28%			
Not ready in 2 or more domains	41%	15%			

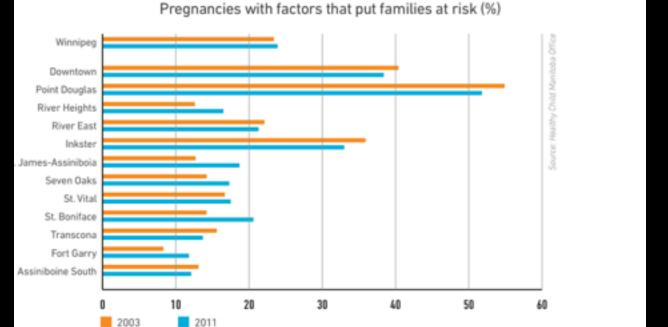
BROOKLANDS SCHOOL EDI Single Year Report - 2014/15 - 3 -

Socioeconomic Factor Index (SEFI), 2006



WHY THIS MATTERS

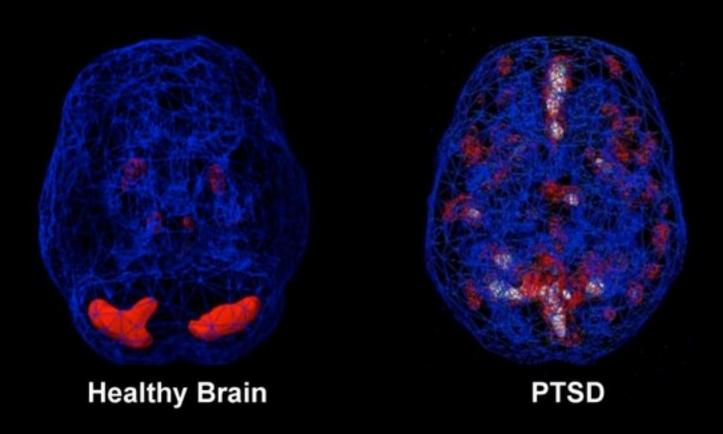
If we consider socioeconomic factors like income or education separately, sometimes we fail to realize that people who are disadvantaged in one way are more likely to be disadvantaged in multiple ways. Different kinds of disadvantage combine and interact, and create additional barriers to health and opportunity. This data clearly shows which neighbourhoods within Winnipeg experience greater disadvantage than most, and where, as a community, we may need to work together in new ways to address the complexities of this challenge.



WHY THIS MATTERS

Growth and development during pregnancy and within the first years of life can profoundly impact health and well-being in the longer term. It is therefore critical that all children have the opportunity for a good start – before birth and in their early years. Supports for pregnant women and parents benefit the health of both the children and family, as well as the overall community.

ACES



	Grade	Abuse and neglect	substance and alcohol		Domestic violence	Exposure to intrafamilis and community violence including assaults with weapons	Familial	Incarceration	gang	Sibling gang involvemen	Unemploys and	amount and	Suicide/Su Attempt	Personal Total
Michael	k	1	1	1	1						1	1		6
Cora	4	1	1		- 1	1					1			5
Tyson	k	1	- 1		- 1	1	- 1	1			1	1		8
Christian	5	1	1	1	1	1	1	1			1	1		9
Clara	4										1			1
Sharron	4			1							1	1		3
Jaiden	k													0
Julian	5				1						1			2
Garry	5	1	- 1		1						1	1		5
Aidain	3		1	1	1	1					1	1		6
Colby	4		- 1	- 1	1	1					1	1		6
Brinella	k	1	1		1	1					1	1		6
Tanner	3	1	- 1		- 1	1					1	1		6
Mitchell	1	1	1	- 1	1						1	1		6
Tyson	2													0
Julian	2	1	1								1	1		4
Naferteri	4		- 1								1			2
Charity	3		1			1				1	1			4
Charlie	1	1	- 1		- 1	1				1	1			6
Farrah	5	1	1		1	1				1	1			6
Seth	1	1	- 1	1								1		4
Matthew	5		1								1	1		3
Montana	5		- 1								1	1		3
Thor	6		-					1	-	1				€

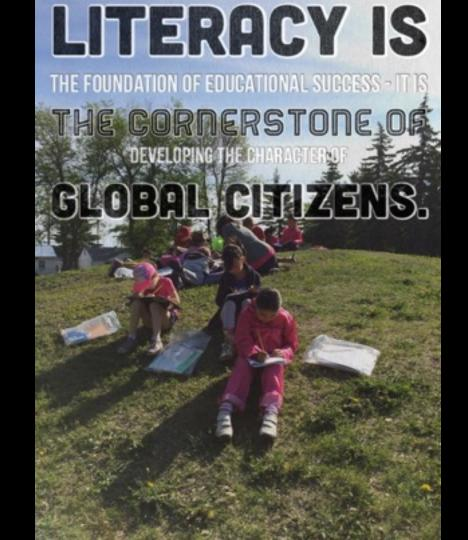




What do we do?








Connecting Communities. Building Partnerships.







http://www.youtube.com/watc v=6lQxFd7m9sY



Out of Box Data Driven Reading

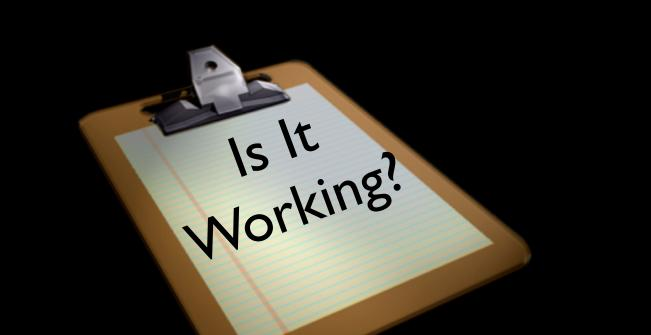
















Reading Data









AUGMENTED PHYSICAL ACTIVITY

Tier 2.
Physical Activity



AUGMENTED PHYSICAL ACTIVITY

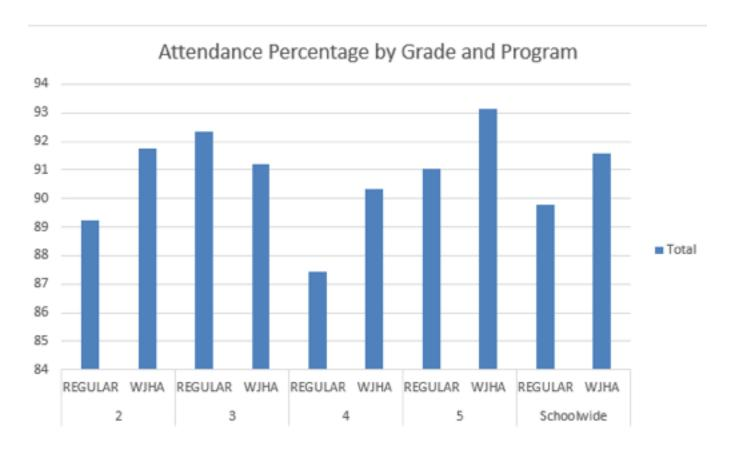




AUGMENTED PHYSICAL ACTIVITY

TIER 1. PHYSICAL ACTIVITY & ATTENDANCE

Brooklands School Attendance Data 2015-2016



Behaviour & Social Skills



Tier 1 Behaviour

Tier 2 Behaviour



Tier 2. Nutrition



Tier 1 Capacity Building



Tier 2 Capacity Building



Tier 3 Capacity Building







BROOKLANDS COMMUNITY GARDEN






















This project was undertaken with the financial support of: Ce projet a été réalisé avec l'appui financier de :



Environment and Climate Change Canada Environnement et Changement climatique Canada

Developing Capacity: DEN Ambassador



Start with Social: Ignites



Start with Social: Ignites







@SusanClastko you are the best sending the invite for tonight! Ignite Rocks! #IGNITEywg @shareski so many connections, so many ideas!

7:09 PM - 21 Sep 2015











Students sharing at our #igniteywg event.

7:22 PM - 21 Sep 2015









Bringing the World to Students: Virtual Field Trips





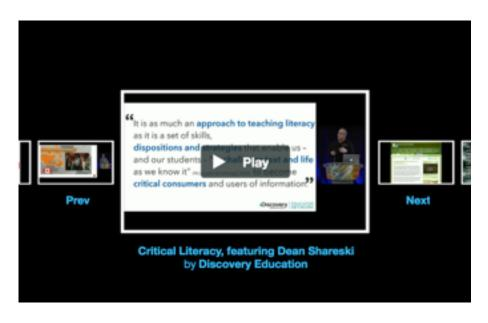
With the completion of the 2014 Winter Olympics, the world was focused on athletes competing in all sorts of winter sports. Hookey remains the most popular of the winter sports. I won't even mention who won both gold medials.

Discovery Education is excited to take you a little deeper into Canada's national sport. No, not lacrosee but hockey. The Tive North Foundation and The Winnipeg Jets Hockey Academy is dedicated to providing opportunities for under privileged children in Winnipeg the chance to learn the game of hockey and in turn help to increase graduation rates and attendance in local schools. Winnipeg St. James-Assinibola School Division has been beneficiaries of this program for several veters.





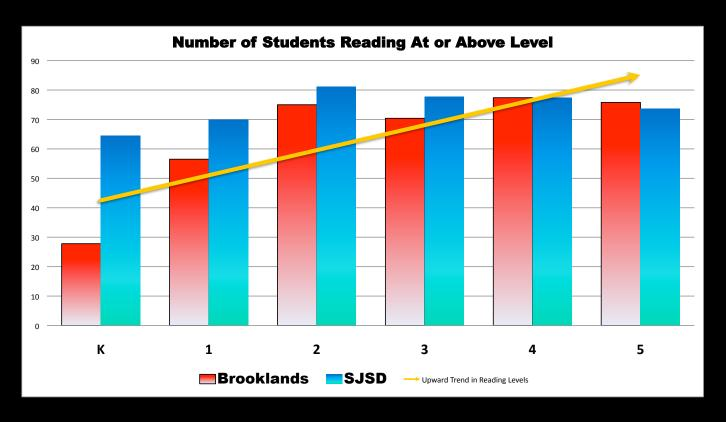
PD in Pajamas: Virtcon











Report Card Data



Filling the Gaps: Principal's Summit







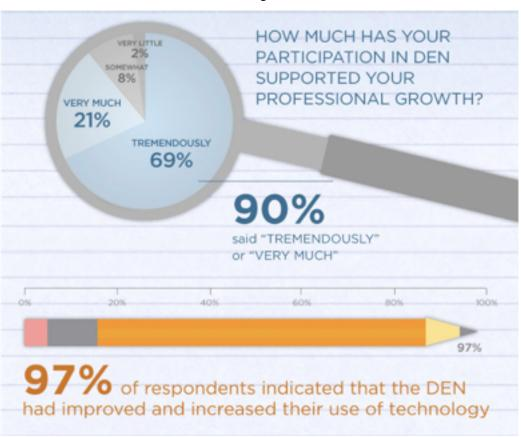
The Best Online Community: The DEN

The Discovery Education Community is a community of practice focused on connecting educators to their most valuable resource, each other.





The Best Online Community: The DEN





Ubuntu: It takes a village to raise a child.

Brooklands:
It takes a
community to
be a village.

What is the state of your current: Community, Network and Partnerships? How critical are they to your success?

What can you do to bolster these?